

## D131018-

base number

Finish Options

1.To build a product code in our configurator select the specify button on the base model # product page

2. To build a manual product code on this datasheet choose from the options listed below in blue font and add the suffix to the base model #

### GENERAL

Series: HUE
Brand: Knikerboker
Division: Design
Mounting Type: Suspension
Mounting Location: Ceiling
Subcategory: Pendant

PHYSICAL
Shape: Abstract
Diameter (mm): 120
Diameter (in): 4 <sup>3</sup> / <sub>4</sub>
Height (mm): 1100
Height (in): 43 <sup>5</sup> / <sub>16</sub>
Max. Overall Height (mm): 2750
Max. Overall Height (in): 108 ½
Light Distribution: Direct / Indirect
Fixture Finish: BRL /BFM / BRW / CLF / CLM / CLW / GLF / GLM / GLW /

MBK / SLF / SLM / SLW / WHI

Fixture Material: Metal

Cable Details: 1 Silicone Cable 2000mm / 78 3/4"

### **ELECTRICAL**

Number of Lamps: 4	
Lamp Type: LED Retrofit	
Lamp Shape: MR16	
Bulb Included: Bulb Not Included	
Max. Wattage Per Lamp (W): 6.5	
Lamp Base: GU10	
Input Voltage (V): 120	


### LED

### OPTICAL

# **RATINGS AND CERTIFICATIONS**

Certified By: Certified for North American Standards

IP rating: IP20





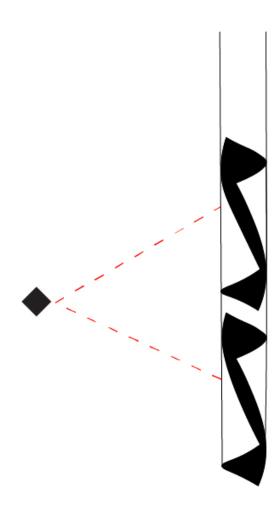






D131018-

PROJECT	
ТҮРЕ	_
SPECIFIER	_
QUANTITY	_
DATE	_







## D131024-

base number

Options

1.To build a product code in our configurator select the specify button on the base model # product page

2. To build a manual product code on this datasheet choose from the options listed below in blue font and add the suffix to the base model #

#### **GENERAL**

Series: HUE	
Brand: Knikerboker	
Division: Design	
Mounting Type: Suspension	
Mounting Location: Ceiling	
Subcategory: Pendant	

PHYSICAL	
Shape: Abstract	
Diameter (mm): 120	
Diameter (in): 4 <sup>3</sup> / <sub>4</sub>	
Height (mm): 1620	
Height (in): 63 <sup>3</sup> / <sub>4</sub>	
Max. Overall Height (mm): 2750	
Max. Overall Height (in): 108 ½	
Light Distribution: Direct / Indirect	Π
Fixture Finish: BRL /BFM / BRW / CLF / CLM / CLW / GLF / GLM / GLW / MBK / SLF / SLM / SHW / WHI	

# Cable Details: 1 Silicone Cable 2000mm / 78 3/4"

Fixture Material: Metal

ELECTRICAL	
Number of Lamps: 6	
Lamp Type: LED Retrofit	
Lamp Shape: MR16	
Bulb Included: Bulb Not Included	
Max. Wattage Per Lamp (W): 6.5	
Lamp Base: GU10	
Input Voltage (V): 120	

### LED

### OPTICAL

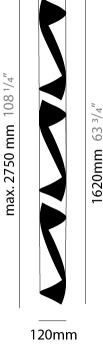
# **RATINGS AND CERTIFICATIONS**

Certified By: Certified for North American Standards

IP rating: IP20







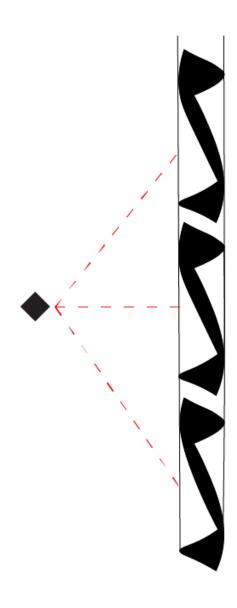
 $4^{3/4}$ "





D131024-

PROJECT	
ТҮРЕ	_
SPECIFIER	_
QUANTITY	_
DATE	_







# HUE

PROJECT
TYPE
SPECIFIER
QUANTITY
DATE

#### **Fixture Finish**






























**Digital:** Not all screens are calibrated the same, and therefore, colors will appear differently between screens.

Physical: When texture is involved, there will be variations in color, character and tone within a product series and between product families.



# HUE

PROJECT			
TYPE			
SPECIFIER			
QUANTITY			
DATE			

# **LEGEND**

↓ fl	Andrewski historical and the second second				
	loor-mounted	¥	pivotable	⊛	special LED (upon request) RGB, RGBW, tunable, gold+, meat+, art+, fashion+
<b>↗</b> w	wall and ceiling: recessed and surface mounted	S	rotating	0	warm dim / natural dimming LED
↑ ce	ceiling-mounted and wall-mounted	Œ	illuminate tilted	0	rechargeable battery powered
$\rightarrow   w$	wall-mounted	T	color of suspension cable	71400	fixture with natural vivid LED (upon request)
<b>Y</b> 0	omni-directional light distribution	<b></b>	length of suspension cable	CRI	color rendering index
<b>∆</b> d	direct light distribution		reflector degree selection	(K)	color temperature
d	direct/indirect light distribution	s s	super spot	(X)	lumen (luminous flux)
in in	ndirect light distribution	*	lens	(₹	efficacy (lumens per watt)
a	asymmetric light distribution	8	lens pack	UGR	Unified Glare Rating (UGR) range from 5-40
a	aura light distribution	0	shine ring	€	marine grade (AISI 316 stainless steel)
ℴ ro	ound wall or ceiling cut-out	$\odot$	integrated shine ring with diffuser	3	walk on
<b>△</b> so	square wall or ceiling cut-out		free individual colors 01-29	<b>②</b>	drive on
€ th	he supplied jig specifies the cutout dimensions	0	individual colors: 00 (free of charge), 01-25 (extra charge)	OSC	Dark Sky Compliance
O+.→ m	ninimum distance (meters) lamp - object	<b>♦</b>	luminaire part to be colored (F1)	Ġ	Americans with Disabilities Act (less than 4" off the wall located between 27"-84" from floor)
<u></u> re	ecessed depth		luminaire part to be colored (F2)		lamp protected against explosion
<u></u> C€	eiling thickness in mm		luminaire part to be colored (F3)		blown glass using traditional methods by master glass blower
<b>1</b> C6	eiling thickness selection		luminaire part to be colored (F4)		acoustic material
== (s	dimmable DP (phase), DV (0-10V), DD (dali), DS step-dim)	•	luminaire part to be colored (F5)		protection class I, protection insulation
in co	ncluded or excluded LED driver/transformer/ control gear		color of 3-circuit adaptor		protection class II, protection insulation
ひ se	separately switchable	$\odot$	indirect diffuser		ETL Certified to UL and CSA Standards
**// se	sensor	0	direct diffuser	։ (Մ) us	UL Certified to UL and CSA Standards
€ re	emote control	0	ball-proof (upon request)	<b>(B)</b>	CSA Certified to UL and CSA Standards
<b>J</b> av	available upon request	9	accessory	$\mathbf{Z}$	Certified for North American Standards

# **IP RATING**

IP20	protected against ingress of solid bodies greater than 12.5mm (finger)
IP33	protected against ingress of solid bodies greater than 2.5mm protected against sprays of water up to 60 degrees from the vertical (rain)
IP40	protected against ingress of solid bodies greater than 1mm (wire) no protection against the ingress of moisture
IP43	protected against ingress of solid bodies greater than 1mm (wire) protected against sprays of water up to 60 degrees from the vertical (rain)
IP44	protected against ingress of solid bodies greater than 1mm (wire) protected against water splashed from all directions
IP54	protected against limited ingress of dust (wet rooms/covered outdoor areas) protected against water splashed from all directions
IP65	protected against ingress of dust protected against jets of water
IP66	protected against ingress of dust protected against powerful jets of water or heavy seas
IP67	protected against ingress of dust protected against immersion of water between 15cm - 1m for 30 minutes
IP68	protected against ingress of dust protected against immersion of water under pressure for long periods

# **IK RATING**

above the surface)

	2010 (MACA 2011 - 2011
IK02	protected against 0.2 joules impact (equivalent to 0.25kg mass dropped from 80mm above the surface)
ІКОЗ	protected against 0.35 joules impact (equivalent to 0.25kg mass dropped from 140mm above the surface)
IK04	protected against 0.5 joules impact (equivalent to 0.25kg mass dropped from 200mm above the surface)
IK05	protected against 0.7 joules impact (equivalent to 0.25kg mass dropped from 280mm above the surface)
IK06	protected against 1 joules impact (equivalent to 0.25kg mass dropped from 400mm above the surface)
IK07	protected against 2 joules impact (equivalent to 0.5kg mass dropped from 400mm above the surface)
IK08	protected against 5 joules impact (equivalent to 1.7kg mass dropped from 300mm above the surface)
IK09	protected against 10 joules impact (equivalent to 5.0kg mass dropped from 200mm above the surface)

protected against 20 joules impact (equivalent to 5.0kg mass dropped from 400mm above the surface)

protected against 0.14 joules impact (equivalent to 0.25kg mass dropped from 56mm